
SRJC TRANSFER CENTER

YEAR ONE'S DONE

Guide to Completing Transfer Requirements



TODAY'S TOPICS

- Transfer Timeline
- Deciding on a Major

- Create Your Team
- Next Steps

• Major Prep Coursework • Researching Campuses • Admission Requirements

TRANSFER TIMELINE

The transfer timeline is very individual. Set a goal and work toward obtaining it. Your goal will depend on your situation.

IF YOU HAVE NOT DECIDED ON YOUR MAJOR YET . . .

Reflect on the classes you have taken

- Which ones were really interesting to you?
- What career path could you enter within that discipline?
- Talk with faculty in the discipline to learn more.

Consider your strengths

- Do you enjoy working with people, things or data?
- If you have had paid or volunteer experience, what tasks did you excel at?
- What do others tell you you are really good at doing?

Need more help?

- Consider taking Counseling 6
- Make an appointment in the Career Hub to explore more

Remember your major does not have to determine your entire future!



Major Preparation Requirements

USING ASSIST.ORG

Assist.org is a tool for CA Community College (CCC) students who are working toward transfer to a CSU or UC. It will layout what classes to take at a CCC to meet the major prep courses at a CSU/UC.

REQUIRED VS RECOMMENDED

As you research majors, it is important to recognize the courses that are required and those that are recommended. As you review ASSIST or campus websites be sure to pay attention to the wording as well as the use of "or" as well as "and".

MATH

Many majors have a requirement for math and instead of taking any transferable level math class, you want to take the required math class. For example, Psychology requires statistics, but English majors typically can take any transferable level math class.

DOUBLE COUNTING GE/MAJOR PREP

A lot of courses for your major can double count for GE, so take advantage of this! For example, a History major will find many classes for the major on multiple sections of the GE sheets. So, be sure to look closely at your requirements!

Research Campuses WHICH CAMPUS IS RIGHT FOR YOU?

Where Will You Thrive

Consider the size of the campus, faculty to student ratio, academic atmosphere and the student body.

Who Has Your Major

Not every school has every major and not every major is the same at every campus.

What Will It Cost

Being aware of cost is being a smart consumer, know your budget and how much you are willing to borrow.

How far from home are you willing to go? What climate suits you? What kind of campus landscape do you want?

Think Geographically

Visit Campuses

Conduct virtual visits and watch student Vlogs to determine which campuses you want to physically visit.

ADMSSION REQUIREMENTS BE IN THE KNOW

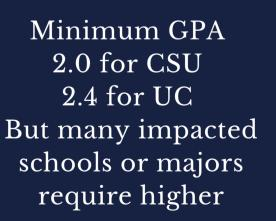


60 transferable units CSU (1-99) UC (1-47)



CSU - Area A & B4 & 30 units of GE UC - 2 English, 1 math & 4 courses from GE










Impacted majors may require certain classes or a specific GPA

Requirements for CA Independent and Out of State schools vary, so check their websites

CREATE YOUR TEAM WHO WILL HELP YOU SUCCEED?



SRJC Faculty and Staff





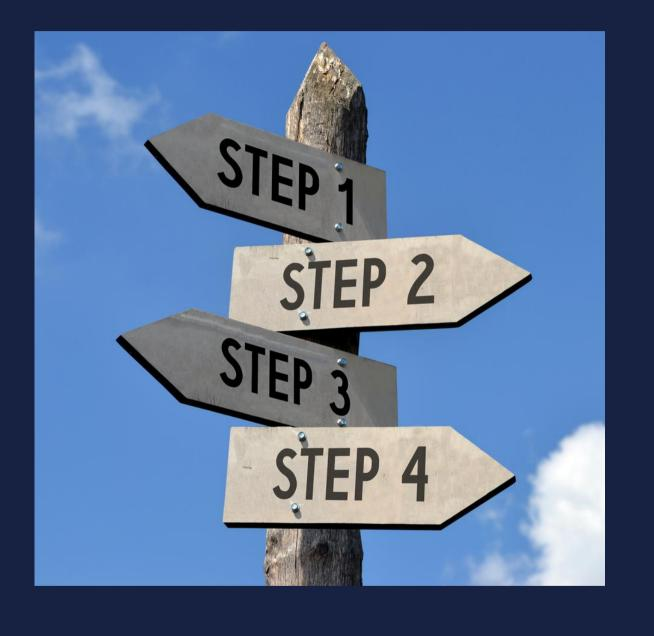
Counselors and Transfer Center

University Representatives



Family and Friends

NEXT STEPS



- Decide on your transfer timeline
- Determine your major
- Finalize your college list
- Update ed plan with a counselor
- Apply for admission (Fall = Nov/Spring = July&Aug)
- Research and apply for scholarships

QUESTIONS?

Don't hesitate to ask or reach out to the Transfer Center!